PRESIDENT'S MESSAGE

Last month we had Kathleen Duncan demonstrate how she turns finials and small bowls for her "umbrella" ornaments, as well as a trembleur. For the second month in a row, it was a packed house! Thank you, Kathleen!

This month is another demonstration that you won't want to miss. Current Cascade VP, Steve Newberry will be demonstrating how he turns a multi-axis teapot. He brought his latest one with him to open shop last month, and I think it is his best one yet!

With the symposium just a little over a month away, I want to continue to encourage everyone to turn a bowl or two for the Empty Bowls table. All bowls will be sold for \$25 with all proceeds going to Sunshine Division, a local food pantry associated with the Portland Police Bureau. Click <a href="https://example.com/here-the-police-the-pol

If you have bowl blanks, rough outs, or cores to donate to the raffle for other members to turn for the empty bowls fundraiser at this year's symposium, please bring them to the meeting. See you then!

Happy turning,

Kevin Jeseguel, President

Please Volunteer Now!

The AAW Annual Symposium in Portland is only about a month away! It needs local volunteers to be successful. Please consider volunteering; there are lots of volunteer opportunities that will allow you to enjoy the symposium and still help out. Click here for more info on volunteering.

Dale Larson is Cascade's Program Director, but he is also a past President of the AAW and its local lead for the 2024 Symposium. Dale writes:

"I have a fundamental belief that if you benefit from an organization you owe something back to that organization. If AAW and Cascade have enriched your life please consider volunteering for the symposium. These big events can only work if everyone pitches in to make them go."

Page 1

In This Issue

Our April Demonstrator
Our May Demonstrator

Our March Show and Tell

Dale's Corner

Our March Demonstrator

Pizac's Tool Tips

Ordinary Things

About Cascade

Calendar of Coming Events

THIS NEWSLETTER HAS LOTS ABOUT THE AAW SYMPOSIUM



CLICK ON THESE LINKS TO GET MORE INFO ABOUT THE SYMPOSIUM:

GENERAL INFORMATION ABOUT THE SYMPOSIUM

VOLUNTEERS ARE NEEDED

How to volunteer

DALE'S THOUGHTS

HELP A PORTLAND AREA FOOD PANTRY AND CONTRIBUTE TO EMPTY
BOWLS

OUR APRIL DEMONSTRATOR IS STEVE NEWBERRY!



Steve Newberry

is not only our Vice President, an acknowledged master of *HTHDHDT**, and a demonstrator at the upcoming AAW Symposium, he is also our April Demonstrator!

Steve writes:

My more technical of two AAW Symposium

demonstrations this May will be a multi-axis

teapot. I'll rehearse the demonstration at Cascade Woodturners' April meeting.

I conceived this idea while watching Dale Larson demonstrate turning a sphere. I was thinking out loud about what else I could turn if I used the spigots upon which the initial sphere was turned. Dale suggested an off

center doughnut chuck. I've been contemplating and re-designing the project for two years.

Please join us in April and feel free to offer project and presentation suggestions.

Steve Newberry,
Vice President and April demonstrator

*HTHDHDT=How the Hell Did He Do That?




OUR MARCH DEMONSTRATOR WAS KATHLEEN DUNCAN!



Longtime Cascade member and volunteer Kathleen Duncan was our March demonstrator. She did a fantastic job showing us how she creates delicate finials (or icicles) and tiny natural-edge bowls that become her "umbrella" ornaments.







She also demonstrated how she turns a skinny trembleur by feeding the prepared blank through the headstock and securing the headstock end in a set of pin jaws and a custom steady rest to hold the tip at the live center on the tailstock.

Thank you, Kathleen for volunteering to be our March demonstrator!

Kevin Jesequel, President





And info about her tools and "recipes" are at:

https://www.kathleenduncan.com/resources





MARCH SHOW AND TELL, PART ONE



We had an excellent show and tell at the March meeting, which was well captured in the excellent pictures taken by **Jim Piper.** Thanks to Jim and all who brought



MARCH SHOW AND TELL, PART TWO





OUR JUNE DEMONSTRATOR IS JIM PIPER!





Jim Piper was supposed to be our January demonstrator but nasty, cold weather has postponed his demo until June. Jim is an amazing wood artist, has been on the cover of the *American Woodturner*, and has received a bunch of honors for his turning and embellishment.

When I asked him what he would demonstrate Jim wrote:

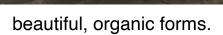
"I'd like to start by showing a few photos of my work, and falking about what inspires me in both form and texture, and how I use unexpected and unlikely inspirations. For example: an upturned barrel cactus in the Grand Canyon; Eroded sandstone. A fallen bird's nest inspired the top of a box for a show "Boxes to Die For" that I was invited to show in.

Several years ago I was inspired to discover some of the Whys of Woodturning - otherwise referred to as The Physics of Woodturning. I think it will benefit everyone. For example: why we

are attracted to one form over another. Richard Raffan refers to a chain suspended from two points, and how and why it creates a beautiful, more comfortable curve to follow. When that curve is turned 90 degrees, it

creates a beautiful vessel or bowl profile.

Max Brosi leaves a curve no more than a mm in height in a textured surface to define a beautiful Avelino Samuels carves very



sweeping curve around a vessel. symmetrical spiral curves with much more depth. Both are equally



I will have tools to demonstrate most of the textures I like to create. Outlining with a wood burner, creating more depth with a rotary carver and refining the details with a wood burner.

In addition, I will have paints and brushes to show depth and detail of carving, and why the shape of the brush is important.'

Jim was featured in **Suzanne Jensen'**s excellent "Spotlight" article in Cascade's November Newsletter, and you can see more of Jim's marvelous work on his website:

www.jimpiper.com

EMPTY BOWLS

Each year at the AAW International Symposium, AAW members create and donate woodturned bowls (and other turned items), which are sold in the symposium's Instant Gallery to raise money for a selected local nonprofit in the city hosting the symposium.

Large or small, each bowl costs only \$25 and 100% of the proceeds from the sale of bowls benefits the nonprofit. The AAW has changed this year's recipient for the proceeds from the Empty Bowls program to the the Sunshine Division, a local food pantry associated with the

Portland Police Bureau.

The Cascade board is challenging each and every one of you to turn and donate a bowl for this wonderful program at this year's symposium here in Portland. They do not need to be large (8"+/- would be fantastic). If you need wood for this, come to a meeting and I am sure you will find several suitable blanks on the raffle table between now and the symposium. Likewise, if you have extra blanks, rough outs, or small cores, consider bringing them to a meeting for the raffle. Lets flood the donation tables this year's symposium!

nere in yould to a table to a table a tables

at

Kevin Jesequel, President

OUR MAY DEMONSTRATOR IS IRA ERBS!

Ira writes:

returned to turning in December 2022 after a 45 year break. I bought a mini lathe and a full sized lathe to fool around with. I quickly found the small lathe was perfect for pen making.

I will demonstrate making a pen from a kit and a block of

wood. I will talk about wood and kit sources. I will provide a list of kit and tool suppliers. I will also demonstrate some specialized chucks, mandrels and pen assembly tools.



I will also bring in examples of pens I have built.

I am honored and I look forward to demonstrating my skills.

DALE LARSON'S CORNER





Open shop March 30th was very successful with four lathes going, spindle work, bowls and eggs.

The next open shop will be April 27th. Open shop is a good chance for new and beginning turners to get some help with their projects. I like to say: We have no standards, everyone is welcome.

We spend a lot of time helping new turners sharpen tools. So bring your tools and an idea. If you don't have wood we can generally find wood in my shop. We'll set

up five or six lathes of different sizes.

Email me if you need directions.

The AAW Symposium:

The planning for the symposium May 23-26 at the convention center in Portland is in full swing. Over 1000 members have registered to attend. It should be a good show!

I have just confirmed with the AAW that the proceeds from the Powermatic and Jet lathe raffle here at the Portland AAW



symposium will be shared equally amongst the four local chapters, Cascade, Northwest, SW Washington and Willamette Valley. Our local lead for the raffle is Steve Newberry. Steve is looking for volunteers to help sell raffle tickets. If members from the four chapters all step in and help we could raise a nice amount for our chapters. You can sign up on the AAW website (click here for info on doing that) or contact Steve at lanewb1@aol. com.

If you are coming to the symposium consider donating some finished bowls to the Empty Bowls project. This is the annual fundraising event that AAW does at the symposium. The bowls all sell for \$25. In 2018 we raised over \$6000 for the local Meals on Wheels program. This year the money raised will go to the Sunshine Division, a local food pantry associated with the Portland Police Bureau. Click here for more info.

And please consider volunteering to help out with other parts of the symposium. Volunteers are needed for all kinds of jobs. Click here for a list of volunteer opportunities. And click here for information on signing up.

One of the great benefits of volunteering is that you get to work with the demonstrators from around the country and over seas. It is a chance for you to talk to the demonstrators and see if they are interested in coming to your chapter to do demonstrations in the future.

See you at the symposium!

Dale Larson, Program Director, dale.woodbowl@gmail.com

ORDINARY THINGS





Something I often make is "another one." I made two side tables for our living room several years ago. My wife liked them. At least a year ago she asked me to make another one; she likes things in sets of three. I really was going to get to it, but a few weeks ago she said she wanted the third table for her 80th birthday at the end of this last month. I respond well to deadlines () and now the third table is done. A picture is on the upper left corner of this page.

These tables are loosely based on ones that our past demonstrator, Keith Gotschall, makes, like the one on the right.

But since my wife and I like whimsy, mine are lady-shaped with faces and cleavage.

There are two specially fun things about making these tables; the first is turning the center column on three axes, and the second is making the complex, curved edge of the top using simple saw cuts.



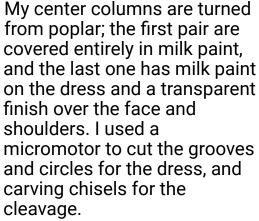
Multi-axis turning always intimidated me, and for a long time I thought I couldn't try it unless I got one of those really cool, but quite expensive, multi-axis chucks. Then I read an article or two by Barbara Dill, and discovered I could do some kinds of

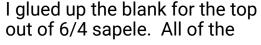
multi-axis turnings using a simple drive center and tailstock.



The center column has a face at the top, an upper body in the middle, and a lower body at the bottom. I wanted the upper body to be above the vertical center of the column, so

I made the three center points at the top of the blank closer together than the three center points at the bottom.











edges of the top are curved, and I marked the curves on the top. I then drew straight lines at a tangent to those curves to make a trapezoid that enclosed the curves. I cut along the straight lines with my table saw blade at 90 degrees (the usual position). I then changed the angle to 60 degrees, flipped the blank up on edge, and cut all four sides on one face. Next I took the blank to the bandsaw and cut the curved sides. The result is a complex edge that varies in thickness in a way that pleases me. $\stackrel{\text{\tiny }}{}$

The two piece base is bolted to the bottom of the center column, and a platter-like hat is screwed to the top of the column. The hat is then screwed to the underside of the table top. It's not complicated, but I had to take one of my first ones apart to figure out how to make it again...

This page shows one of the first two tables. I'm not sure which I like better. But my wife likes the new one and I do think it is better to have the third one look different than the other two. Also my wife has agreed to paint the face on the new one, so any delay in finally finishing it will be her fault, not mine. That's gotta be good!

Harvey Rogers, Newsletter Editor

BOOK REVIEW

Myrtlewood Memoirs by Terry Woodall

This book will appeal to wood artists here in the Northwest. Terry Woodall is a world renown wood carver who lives and works in Coos Bay Oregon. Disclosure: I own three of Terry's carvings: the whale that hangs from the ceiling of my shop, a wonderful bull elk and a salmon carved out of a piece of drift wood. I have known Terry for close to thirty years. He is a warm and generous person.

This book has two main threads. It covers the history of the harvesting and use of myrtlewood along the southern Oregon and northern California coast going back to the late 1800's but mostly from about 1930 on. Terry covers who all the main players were and what part they played in converting myrtlewood to useful products. And he covers the decline of the individual owner/myrtlewood shops along the coast.

Terry then covers the development of his skills as a woodcarver. He started in a mass production carving business where he learned the skills and tools needed to carve this dense wood. He also learned the business side of the myrtlewood trade. Terry has been an active promoter of myrtlewood helping organize many events around this theme. Terry has traveled around the world including Japan and Russia doing exhibitions of his carvings.

The book can be purchased from www.terrywoodall.com for about \$20.

Dale Larson, Program Director

THE AAW SYMPOSIUM IS COMING TO PORTLAND!



Woodturning
Symposium
May 23-26, 2024 | Portland, OR

The AAW International Woodturning Symposium is the biggest woodturning event in the world and has something for everyone, no matter your experience level. Click here for more information. Register by April 5 to save \$50!

Internationally Renowned Demonstrators – Top woodturners from around the world will be demonstrating for woodturners of all skill levels.

World's Largest Woodturning Trade Show – All your favorite woodturning and woodworking vendors will be in one place giving you a hands-on look at the latest and greatest products.

A Sense of Community – Connect with a welcoming community of woodturning hobbyists, professionals, artists, collectors, and vendors.

Gallery, Exhibitions and Auctions – The largest and most unique display of aweinspiring wood art from around the world

Two Ways to Attend – Register for full access to all the demonstrations, gallery, auctions and trade show, or attend just the trade show and gallery for free.

Chapter Discount – 35 Cascade members have received discount codes for the symposium. If you didn't get one and you asked for one, please contact me. If you didn't ask for one and now think you want one, contact me and I'll see if the AAW will give us more codes.

Benefit the Sunshine Division food pantry and Participate in Empty Bowls! – Click here for more info.

This is an amazing opportunity for woodturners who live near Portland. And several of our members are demonstrating or otherwise playing major roles in the symposium. Try to attend if you can, the AAW symposium isn't likely to be near to us again for years.

Click here for information on volunteering to help at the symposium.

Harvey Rogers, Newsletter Editor











Page 11

VOLUNTEERS NEEDED FOR THE AAW SYMPOSIUM



The AAW Symposium is May 23-26 in Portland. *Dale Larson* is the AAW'S local lead for the symposium. The demonstrator schedule for the symposium is now available at https://www.aawsymposium.org/schedule. You can use it to make sure that your volunteer activities do not interfere with seeing the demonstrations you really want to see.

LOCAL LEADS FOR MERCHANDISE AND SPOUSE CRAFT ROOM NEEDED: Dale Larson writes:

"We still need to lead persons for Merchandise and Spouse Craft room. Basically, Merchandise is helping in the AAW booth selling AAW T-shirts, books and other items. Spouse Craft room is being a host for the out of town spouses that wish to work on their craft and socialize with other abandoned spouses. If you have a spouse or friend that would like to help out in these roles please let me know." You can call Dale or email him at dale.woodbowl@gmail.com.

VIDEOGRAPHERS AND STREAMING TECHNICIANS: Steve Walgrave is the local lead for videographers and streaming technicians, and Steve needs volunteers. The window to apply closes on February 15th and there is a special procedure for volunteering to be a videographer or streaming technician. To do that go to https://www.woodturner.org/Woodturner/Events/Calls-for-Entries.aspx

Click on the box that says "Apply Now" and then fill out the form. If you have questions please call or email Steve Walgrave at swalgrave@comcast.net

RAFFLE ASSISTANTS: Steve Newberry is the local lead for the symposium raffle. He writes: I'm leading the raffle effort for the AAW symposium in Portland the last week of May this year. Most of the volunteer positions are for two people to sit at the raffle table for 1.5-2 hour shifts selling tickets, although the last two positions involve selling tickets just prior to the banquet. I have a total of 28 positions to fill and would greatly appreciate volunteers to help with this effort.

AAW was greatly impressed with the willingness of local Woodturners to help during the 2018 symposium. This is one of the many reasons Portland is considered a great venue for this event.

REGISTRATION ASSISTANTS: *Sarah Livingstone* is the local lead for registration. She writes:

I am looking for volunteers to assist with registration. You will be handing out packets, badges and greeting attendees along with other simple things. This is a fun and easy way to get involved. Symposium registration is not required so please encourage your spouse or others interested to volunteer some of their time.

You can sign up for shifts on line, and you will receive a free volunteer T-shirt for you efforts. 24 volunteers are needed for Thursday 's pre-registration, 16 for Friday, and a few for Saturday/Sunday. Shifts are 2.5 hours.

VENDOR SAFETY

I (Harvey Rogers) am the local lead for vendor safety. This is a great way to help the symposium and spend extra time in the vendor area drooling over tools.

To volunteer, click **here** or read the next page.

SIGNING UP TO VOLUNTEER AT THE SYMPOSIUM



Volunteer

Please volunteer to help at the Symposium! To volunteer:

1. Go to the symposium website: https://www.aawsymposium.org/



2. Go down to "Info and Resources" and click on the blue box that says "Volunteer."



3. When the "Volunteer" page opens click on the red "Sign Up"

button. That will take you to the "Sign Up Genius," an online program that lets you pick what you would like to do as a volunteer, and schedule when you will do it.

Click on the volunteer options that interest you, and sign up

for available slots.

If you have questions or problems with the Sign Up Genius please email Sue Madden at skmadden@asu.edu

If you click on the orange text with the title of the volunteer activity Sign Up Genius will show you a brief description of what a volunteer for that activity will do. If you have questions more questions about what you will do as a volunteer, please contact the local lead for that area. The local leads are:

Raffle-Steve Newberry

Instant Gallery- Kathleen Duncan

Wood- Mike Meredith and Dave Wood

Tool Room - Gary Borders

Video- Steve Walgrave and Roger Crooks

International Demonstrators- Kevin Jesequel

Shipping-Dale Larson

Volunteer Booth- Adam Cox

Registration-Sarah Livingstone

Youth-Larry Curry

Vendor/Safety- Harvey Rogers

Grinder set up- Don Jensen

Moving crew-Brett Williamson

The demonstrator schedule is at https://www.aawsymposium.org/schedule.

TROUBLE PAYING CASCADE USING PAYPAL?



Several people have had trouble paying Cascade's dues and shop purchases because they don't have PayPal accounts.

Wild Apricot, our website and membership system, is supposed to allow you to use a credit card to pay even if you don't have a PayPal account, but that option can be hard to find, and require some clicking about. You want to find a screen that looks like this:

with	a PayPal account, you're eligible for Purchase Protection and Rewards.
	CWApayments@gmail.com Change
ass	word
rgot	password?
rgot	Log In
rgot	W. C.

When you get to that screen, click on

Pay with Debit or Credit Card

And you should be able to pay using your credit card. If that doesn't work and you would still like to pay on line, rather than bringing a check or cash to our Treasurer, Steve Strawn, please click on

Cancel and return to Cascade Woodturners Association

The system will create an invoice. Email me and tell me you want to use a credit card to pay, and I should be able to send you an email that will let you do that.

Harvey Rogers, Newsletter Editor

DOUG PIZAC'S TOOL TIP



Last month I wrote about how magnets around the shop have many great uses. Another item are simple rubber stamps which can save time and make identification a breeze and easy to read.

First on the list is a simple numbering stamp for marking the backs of sandpaper pieces. A full sheet has the grit identified a couple times in large numbers. But when you tear the sheet up into smaller pieces they become hard to tell which grit is which. A rubber stamp solves that. Just dial in

the grit roughness and mark those smaller sheet sections.

As to the size of the numbers, the most common number stamps at Office Depot, Staples, etc. come with six dials. All you need are four (80-1200, for example). Four

dial stamps are available though on Amazon. Plus, being only four dials the numbers are twice the size of 6-dial stamps which is a big plus in seeing the numbers.

To get a volume discount and free shipping, I ordered four stamps even though I only need one. Let me know if would like to buy one.

The other stamp I got reads "END GRAIN" which I'm using to mark the ends of short spindle blanks for the wood I harvest. With smaller pieces it can be hard to tell which side is face grain vs end grain. And it can be easily read through Anchorseal, and will stick on top of it too.

220 220 NI NI N

Info About Cascade



Click on the following links to find out more about these topics:

MEMBERSHIP RENEWAL
USING CASCADE'S WEBSITE
MEMBERSHIP CARDS
HAVING TROUBLE PAYING ON THE WEBSITE?
BOARD OF DIRECTORS AND MORE INFO
WHERE WE MEET

WHERE WE MEET

When Cascade meets in person it meets in the gymnasium at Wild Lilac Child Development Center ("Wild Lilac").

Wild Lilac is located at 3829 SE 74th Avenue, Portland, Oregon. The gym is off of 73rd Avenue, and parking is easiest off of 73rd Avenue.

<u>Here</u> is a link to a map showing where Wild Lilac is located.



Please Renew Your Membership

Your membership in Cascade runs from February 1 through January 31. If you have already paid your membership dues for 2024, thank you!

If you have not, please consider paying them before your membership expires. Our dues are only \$35/year, and they help the club bring quality woodturning events and supplies to you.

Renewing your membership is easy. Current members will get a reminder email, and you can just click on the link in the email, log in, and renew. Or you can go to our website (www. cascadewoodturners.org), scroll to the bottom of the page, and click where it says to click. You can pay through the website, bring a check to the next meeting, or contact **Steve Strawn**, our Treasurer.



Join Cascade now!

Click HERE

Using Cascade's Website, page 1



Remember the Cascade Website? Do you know what's on it? Do you know how to get to it? It's there for you!



The Cascade WoodTurners website is a resource for you to use as often and as much as you like. As an Active (paid subscriber) member you have full access to the info and web resources of the club. You can look up contact info for other members, view past recorded demonstrations, view Show & Tell photos, and much more. Following is a list of the many things the website contains.

But first, if you don't remember your password, or

have never logged in, contact me either at 503-997-6378 (text please) or swalgrave@comcast.net.

meetings.

I will have the website send you an email (to your listed email address) with a new password. Log in with your email address and the supplied password. Then it is suggested that you immediately click on "Change password", right next to your name at the top left of the page, and change your password to something that you might remember (maybe even write it down somewhere). The email with the temporary password will come from

by some of those members

for the "show and tell" part

of our recent monthly

'Cascade Woodturners Association<admin@cascadewoodturners.org>'

so it should show in your inbox, but you may have to check your junk file if you don't see it.

Home Page – The Home page has some info and some photos pertaining to the Association and it's meetings. Most importantly though it has the links to the other pages, in this banner:

Home Events Gallery of Member Work Newsletters Members Only

Just click on any item in this banner to get to the respective page

Also from the Home page, one can click on your name and update your personal information, get your membership card, set your preferences and view your current and past invoices. Also, if you wish, you can upload photos of your work into your personal photo albums for others to view.

This page also has the link to change your password (top left near your name).

Using Cascade's Website, page 2



Events – This page will list the upcoming scheduled demonstrations, as well as a listing of the past events for the past couple of years.

Gallery of Member Work – This page has links to pictures of the Show & Tell items that have been displayed during our meetings for the past year of two. These pictures are also a great source of inspiration and ideas for projects and personal challenges.

Newsletters – This page has links to the current as well as many many past newsletters.

Members Only – This page is a sub-menu page only available to members who are logged in, and includes the following:

- Member Directory This will link you to the member directory where you can find information and contact info on other members, as well a view their personal photo albums if they have some
- Information provided by demonstrators and Video Links This page has links to recordings past meetings and demonstrations where available, as well as links to handouts, supply lists, articles, sketches and other info.
- CWA Store This is where you can order available wood turning and finishing supplies as well as pay for them and leave notes pertaining to delivery/pickup. Available supplies include, sand paper and discs, CA glue and activator, EndSeal, and walnut oil.
- Forums There are two Forums, the Q & A Forum, for questions and responses relative to any woodturning issues (open to all members), and the Buy & Sell forum which is devoted to listing items for sale and/or wanted to buy. Note that in either forum you can click on the "Subscribe to Forum" and you will then be email notified of entries to the forum on the day following their entry, and thus keep up to date on the forum, or on particular topics as selected.
- Minutes of Board Meetings This page has links to minutes to all of the Board Meetings for the past several years.
- Hovering over this symbol will show links to the following:
- Supporters and Discounts A listing of the vendors who offer discounts to CWA members or who support the Association.
- Join Us A link to the online enrollment form, for those who are not yet members.
- Donate A link to the Donate form for deductible contributions to CascadeWoodTurners Association.
- Contact A listing of all current Officers and Members of the Board as well as meeting location info.
 - About Cascade The current Association Bylaws, in their entirety. Steve Walgrave, Cascade Secretary

CASCADE MEMBERSHIP CARDS



To All Members, if you have renewed your membership and want a current membership card, they are available on line on our CWA website.

1. Sign into your account on the CWA website: Cascade Woodturners Association - Home (wildapricot.org)



- At the top of the Home page, click on your name.
- 3. This brings you to your profile page.

My profile



Membership details



- 4. Here you have the option of creating: (just click on the one you want)
- a. a downloadable image onto your smartphone
- b. a printable PDF file that you can print out and then cut and laminate, etc.
- 5. This is also an opportunity to ensure that all of your profile information is up to date. If you change any of your info, make sure to "Save" before exiting.
- 6. If you have trouble contact me, or contact Harvey Rogers and ask him to print yours out for you.

Steve Walgrave, Secretary

CALENDAR OF COMING EVENTS



Date	Cascade Demonstrators	Club	Topic
April 18	Steve Newberry	Cascade	Multi-axis teapot
May 16	Ira Erbs	Cascade	Pen turning
June 20	Jim Piper	Cascade	Form, texture and inspiration
July 18	Craig Timmerman	Cascade	Club demo
July 19	Craig Timmerman	Cascade	All day demo
August 15	John Beaver	Cascade	Club demo
August 16	John Beaver	Cascade	All day demo
August 17	John Beaver	Cascade	Hands-on class
October 17	Mike Jacofsky	Cascade	Club demo
October 18	Mike Jacofsky	Cascade	All day demo
October 19	Mike Jacofsky	Cascade	Hands-on class
	Northwest Demonstrators		
May 2	Seri Robinson	Northwest	Turning spalted wood
Jun 6	Rick Rich	Northwest	3-legged stool
July 4	No meeting, 4th of July holiday	Northwest	
August	No meeting, auction/picnic	Northwest	
September 5	Mike Meredith	Northwest	Thread cutting
October 3	John Vaeth	Northwest	Photographing your turnings
	Southwest Demonstrators		
April 11	Brian Harte	Southwest	Goblets
May 9	Kevin Jesequel	Southwest	Hollow turning
June 13	Larry Wan	Southwest	Tips, tricks and turning gifts
July 11	John Beechwood	Southwest	Turning tulips
August 8	Kathleen Duncan/Rick Rich	Southwest	Green, thin turned bowl
September 12	Craig Timmerman	Southwest	Weedpots and a barbecue!
	American Association of Woodturners 2024 Symposium in Portland		
May 23 to 26	AAW Symposium in Portland!	Everybody	Demonstrators, galleries, exhibitions and a huge trade show.

Northwest Woodturners: meets on the first Thursday. It's calendar is <u>here.</u>

Southwest Washington Woodturners: meets on the second Thursday. It's website is <u>here</u>.

Willamette Valley Woodturners

Meets on the second Thursday. Its website is here.



CASCADE'S 2024 BOARD OF DIRECTORS



The following people have been elected to serve on the Cascade Woodturners Association Board of Directors for 2024.

Kevin Jesequel, President

Steve Newberry, Vice President

Steve Walgrave, Secretary

Steve Strawn, Treasurer

Dale Larson, Program Director

Harvey Rogers, Past President and newsletter editor

Joyce Botsch, At Large

lan Harding, At Large

Gary Borders, At Large

Gerald Stutts At Large

Kathleen Duncan, At Large

Brett Williamson, At Large

Len Otto, At Large

Bill Karow, At Large

MORE ABOUT CASCADE

Cascade Woodturners Association is an Oregon non-profit corporation that is qualified under Section 501(c)(3) of the Internal Revenue Code.

More information about Cascade is available on its website, which is:

CascadeWoodturners.org

In 2024 Cascade expects to meet once a month, except December, at the Wild Lilac Child Development Center, which is located at 3829 SE 74th Avenue in Portland, Oregon. Most meetings are likely to be in-person, but also broadcast on Zoom.

Cascade supports its activities with member dues, which are \$35 a year. You can become a member of Cascade on our website by clicking here. Members receive some benefits that are not available to the general public.

Most recent board meetings:

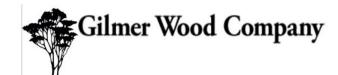
Minutes from Cascade's recent board meetings are posted on the Cascade website, in the 'Members Only' section. The most recent board meeting was on January 10, 2024 and the minutes will be posted on the website. If you have topics for that board meeting please contact Secretary Steve Walgrave or President Kevin Jesequel.

CASCADE'S SPONSORS





Oregoncarbidesaw.com



Gilmerwood.com



Klingspor Abrasives, Inc.

Klingspor.com



Milwaukie Hardwoods LLC

Milwaukiehardwoods.com



Rockler Woodworking and Hardware

Rockler.com



Woodcraft Supply LLC

Woodcraft.com



Woodcrafters Woodworking Supplies
Woodcrafters.us

vvoodcrafters.us

Our club now has copies of this brochure. Please pick some up from Len Ott and distribute them wherever people might like to find out about woodturning in our area.

